Hypercool

Water Cooled Aftercoolers



Compressed air and gases contain high levels of liquid water vapour. Effective water removal leads to reduced maintenance costs, enhanced system operation and improved product quality. Hypercool represents the vital first step in this process, eliminating over 80% of the water present within compressed air and gas systems.

Many industrial applications require controlled compressed air or gas temperature for efficient operation, a requirement for which Hypercool is perfectly suited.

Hypercool has been specifically designed to achieve maximum cooling at minimum cost, within a package designed to withstand the rigors of modern industry.

The ribbed tubing design offers high heat exchange efficiency with minimal pressure drops. An endless range of models includes fixed and removable aftercoolers, high pressure configurations and versions with special materials for any gas and water quality requirement.



Product Features:

- · Permits significant energy and capital investment savings
- Optimises the compressed air system performance or gas treatment station
- Reduces maintenance and improves product quality
- · Designed to ensure reliable continuous operation
- Very low pressure drops with optimum cooling performances



Aftercoolers can be installed immediately downstream of compressors or blowers in order to remove over 80% of the condensate.

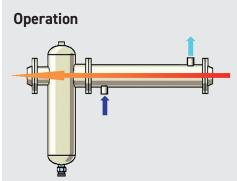
Their function is to protect the entire compressed air system or production process. They control the air or gas temperature, which can be very high at the compressor outlet.

A high quality aftercooler properly sized is an excellent investment that can help ensure that the compressed air or gas system works properly thereby guaranteeing the quality of the finished product.



Fixed configuration with ribbed tubes, ensures high performance with low pressure drops.





Compressed air or gas passes through the cooler tubes. Cooling water passes around the tubes in counterflow.

The air or gas is cooled down to a temperature which can be as little as 5 °C above the water inlet temperature.

Water condensate is created and efficiently removed by the separator installed at the cooler outlet.

Models

WFN/WRN

Steel shell and copper tubes

WRS

Steel shell and stainless tubes

WRA

Completely stainless steel

Versions

- Fixed or removable tube bundles
- Carbon steel shell and copper tubes for standard applications
- Completely in cupro-nickel for sea water use (available on request)
- Completely in stainless steel for aggressive gas and/or water
- Carbon steel shell and stainless steel tubes for aggressive air or gas
- High pressure models are available on request
- Stainless steel centrifugal water separators are available on request

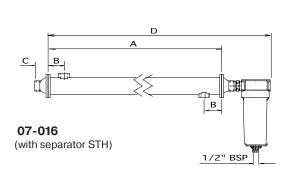
Accessories

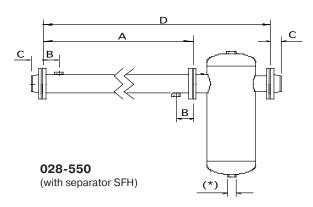
- Centrifugal separator
- Demister separator (available on request)
- · Flanges and counterflanges kit
- 2014/68/EU approval is offered as standard for all models

Technical data

Model	Technical data									
	Air Flow		Max Press.	Cooler Connections		Dimensions (mm)				Weight
	m³/h	m³/min	barg	Air*	Water	Α	В	С	D	(kg)
Standard version										
WFN050	3.000	50	12	DN125	11/4"	1.300	100	58	1.963	71
WFN090	5.400	90	12	DN200	11/4"	1.300	100	65	1.990	121
Removable tube-bundle										
WRN007	420	7	16	DN 50	1/2"	1.050	72	77	1.257	20
WRN016	960	16	16	DN 80	3/4"	1.300	122	92	1.563	37
WRN028	1.680	28	12	DN 100	1"	1.300	122	55	1.703	54
WRN050	3.000	50	12	DN 125	11/4"	1.300	123	58	1.853	71
WRN090	5.400	90	12	DN 200	11/4"	1.300	117	65	1.873	161
WRN130	7.800	130	10	DN 250	1½"	1.300	116	71	1.983	194
WRN170	10.200	170	10	DN 300	2"	1.300	116	71	2.053	244
WRN250	15.000	250	10	DN 350	DN 65	1.500	196,5	71	2.503	351
WRN350	21.000	350	10	DN 450	DN 80	1.500	148,5	75	2.703	400
WRN450	27.000	450	10	DN 500	DN 100	1.500	199,5	78	3.436	609
WRN550	33.000	550	10	DN 600	DN 100	1.515	200	83	3.606	931

Performances refer to clean Cooler conditions with air at FAD 20°C / 1 bar A, and at the following working conditions: air suction 25°C / 60% RH, 7 barg working pressure, 120°C compressed air inlet temperature, temperature approach between air outlet and water inlet of ca. 10°C. Maximum air inlet temperature: 200°C (for higher temperatures and other gases contact Parker Sales Companies).









European Headquarters La Tuilière 6, 1163 Etoy, Switzerland

Tel: +41 21 821 85 00

EMEA Product Information Centre

Free phone: 00 800 27 27 5374

(from AT, BE, CH, CZ, DE, DK, EE, ES, FI, FR, IE, IL, IS, IT, LU, MT, NL, NO, PL, PT, RU, SE, SK, UK, ZA)

US Product Information Centre Toll-free number: 1-800-27 27 537